

NOTES:

1. CHANNEL MUST BE FIELD DRILLED AND CUT TO LENGTH TO MATCH FOUNDATION OPENING.

	PARTS LIST					
PART No.	MM No.	DESCRIPTION	QTY.			
1	30031724	BOLT, 1/2" X 1 1/2", GALV.	A/R			
2		WASHER, ROUND, 1/2" GALV.	A/R			
3		NUT, 1/2", WITH SPRING FOR CHANNEL	A/R			
4		CHANNEL, 1-5/8" X 1-5/8", GALV.	A/R			
5	30024586	BOLT, SLEEVE ANCHOR, 1/2" X 3"	2			
6	30006394	CONNECTOR, SPLIT BOLT, CU, 1/2"	1			
7		SUPPORT, CABLE TERMINATION	A/R			
8	30008340	TAPE, BLACK PVC	A/R			
MM#	= REFER	TO SECTION 16 ONLY $A/R = AS$ REQUIRED				

ALL DIMENSIONS IN CENTIMETRES UNLESS OTHERWISE STATED

01		ORIGINAL DU-04-504-0500-RO IS NOW SUPERSEDED BY THIS NEW DRAWING/REVISION. CHANGED TO	PC	ММ	КХ	ММ
	2023	SECTION 7. GENERAL ÚPDATES.				
			-			

hydro G

Hydro One Networks Inc.

© Copyright Hydro One Networks Inc. All rights reserved. This drawing may not be reproduced or copied, in whole or in part, in any printed, mechanical, electronic, film, or other distribution and storage media or used in any information storage or retrieval system outside of Hydro One Networks Inc., without the written consent of Hydro One Networks Inc.

information contained in this drawing is considered to be confidential. Recipients shall only use the drawing for its intended purpose and shall take necessary measures to prevent disclosure or transmittal to outside parties.

Drawn By:	Checked By:	Designed By:	Design Approved By:
PC	M.MATEVSKI		M.MATEVSKI P.Eng.
Scale: N.T.S.	Date: (yyyy/mm/dd) 2022/11/18	Pole ID:	

Title:

PRIMARY CABLE TERMINATIONS CABLE SUPPORT BRACKETS 350-1000 kcmil

DU7-434-0500

50

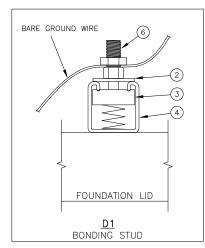
Rev. No.

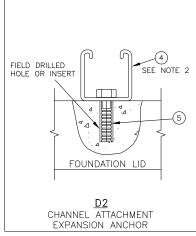
A4 (210 x 297)

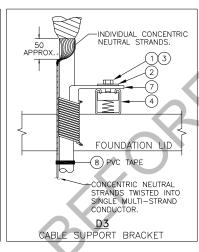
millimetres |''''

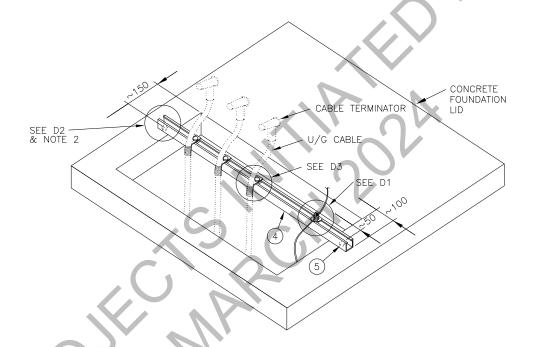
10

Sheet Number:









NOTES:

- 1. ALL DIMENSIONS ARE IN mm UNLESS STATED OTHERWISE.
- 2. CHANNEL MUST BE FIELD DRILLED AND CUT TO LENGTH TO MATCH FOUNDATION OPENING.

REFERENCES:

SECTION 1 - DEFINITIONS
SECTION 3C - CONSTRUCTION GUIDE
SECTION 16 - MATERIALS
SECTION 14 - GROUNDING

Revision	Particulars	dwn	ckd	de

hydro G	Hydro	One	Networks	Inc.
one				

Ocopyright Hydro One Networks Inc. All rights reserved. This drawing may not be reproduced or copied, in whole or in part, in any printed, mechanical, electronic, film, or other distribution and storage media or used in any information storage or retrieval system outside of Hydro One Networks Inc., without the written consent of Hydro One Networks Inc.

nformation contained in this drawing is considered or its intended purpose and shall take necessary m

PARTS LIST					
PART No MM No DESCRIPTION			QTY		
1	30031724	BOLT, 1/2" X 1	1/2", GALV.	A/R	
2	30001591	WASHER, ROUND,	1/2" GALV.	A/R	
3	30002964	NUT, 1/2", W SPF	RING FOR CHANNEL	A/R	
4	30002925	CHANNEL, 1-5/8"	X 1-5/8", GALV.	A/R	
5	30024586	BOLT, SLEEVE AN	CHOR, 1/2" X 3"	2	
6	30006394	CONNECTOR, SPLI	T BOLT, CU, 1/2"	1	
7	30008041	SUPPORT, CABLE	TERMINATION	A/R	
8	30008340	TAPE, BLACK PVC		A/R	
	A/R = AS REQUIR			IRED	

Drawn By:	Checked By:	Designed By:	Design Approved By: G.YAMASHITA
LS	PC	K.SEYMOUR	
Scale: N.T.S.	Date: (yyyy/mm/dd) 07/03/2015	Pole ID:	

PRIMARY CABLE TERMINATIONS CABLE SUPPORT BRACKETS 350-1000 kcmil

Drawing No.	Rev. No.
DU-04-504-0500	00

Rev No. Date