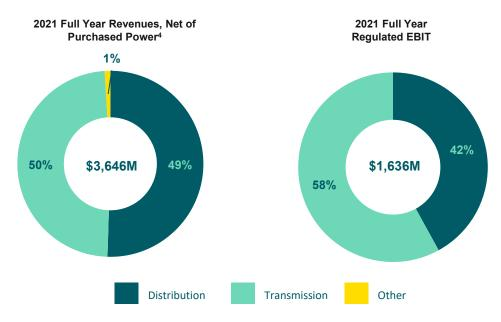
Investor Fact Sheet – Third Quarter 2022



Hydro One is Ontario's largest electric transmission and distribution utility, with an unmatched base of essential Ontario-based energy infrastructure that powers Canada's biggest and most diverse provincial economy.



	Transmission Segment	Distribution Segment		
Customers	37 local distribution companies and 85 large industrial customers connected directly to the transmission network.	~1.5M residential and business customers located mostly in rural area covering approximately 75% of the geographic area of the province.		
Assets	306 transmission stations and approximately 30,000 circuit kilometres of high voltage lines.	~125,000 circuit kilometres of low-voltage distribution lines and approximately 1,000 distribution and regulating stations.		
2022 Expected Rate Base ¹	\$14.5 billion	\$9.2 billion		
Allowed ROE (2022)	8.52%	9.00%		
Annual Capital Program ²	~\$1,180 - ~\$1,540 million ³	~\$830 - ~\$1,060 ³		

Hydro One's Role in the Ontario Electric Power System



⁽¹⁾ Transmission rate base includes 100% of B2M LP, Niagara Reinforcement Limited Partnership and Hydro One Sault Ste. Marie Limited Partnership. Company estimates include amounts from 2018-2022 Approved Distribution Rate Order and 2020-2022 Approved Transmission Rate Order.

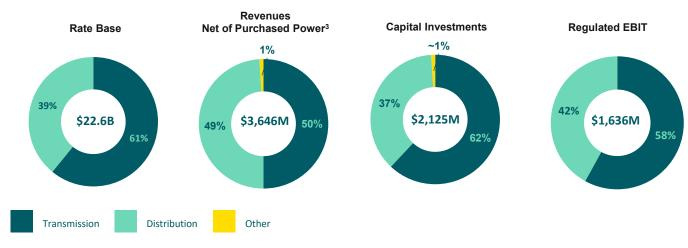
HydroOne.com/Investors TSX:

⁽²⁾ Pertains to years 2022 to 2027.

³⁾ Estimates included from the filed Joint Rate Application which is subject to approval.

⁽⁴⁾ Revenues, Net of Purchased Power is a non-GAAP financial measure. Non-GAAP financial measures do not have a standardized meaning under United States (US) generally accepted accounting principles (GAAP), which is used to prepare Hydro One's financial statements and accordingly, such measure might not be comparable to similar financial measures presented by other entities. Additional disclosure in respect of this non-GAAP financial measures is incorporated by reference herein and can be found under the section titled "Non-GAAP Financial Measures" in Hydro One Limited's annual management's discussion and analysis (Interim MD&A) available on SEDAR under the Company's profile at www.sedar.com.

2021 Full Year Financial Snapshot (\$ millions)



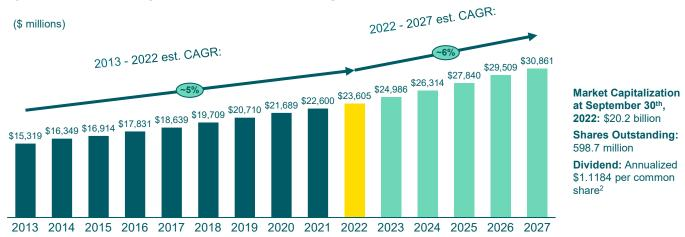
Balanced mix of regulated electric transmission and distribution assets with significant scale

Financial Highlights

(\$ millions, except per share amounts)	Q3 2022	Q3 2021	YTD 2022	YTD 2021
Revenues	\$2,031	\$1,913	\$5,918	\$5,446
Purchased Power Costs	963	933	2,829	2,665
Revenues, Net of Purchased Power ³	1,068	980	3,089	2,781
Operation, Maintenance and Administration Costs	296	262	870	833
Income Before Financing Charges and Taxes	532	491	1,484	1,273
Net Income*	307	300	872	806
Basic Earnings per Common Share (EPS)	\$0.51	\$0.50	\$1.46	\$1.35

^{*}Note: Net Income is attributable to common shareholders and excludes Non-controlling Interest and Dividends to Preferred Shareholders.

Hydro One's Growing Rate Base Drives Earnings and Cash Flow Growth



Projected¹

(1) Transmission rate base includes 100% of B2M LP, Niagara Reinforcement Limited Partnership and Hydro One Sault Ste. Marie Limited Partnership. Company estimates include amounts from 2018-2022 Approved Distribution Rate Order and 2020-2022 Approved Transmission Rate Order. Estimates included from the Joint Rate Application Settlement and are subject to OEB approval. 2025-2027 years contain Chatham to Lakeshore Transmission Line based on Section 92 estimates and subject to OEB approval. 2025 estimate is a proportionate estimate based on anticipated in-service date.

Historical

) Subject to Board approva

(2) Gaugett of Boundary Proving (3) Revenues, Net of Purchased Power is a non-GAAP financial measures. Non-GAAP financial measures do not have a standardized meaning under US GAAP, which is used to prepare Hydro One's financial statements and accordingly, such measure might not be comparable to similar financial measures presented by other entities. Additional disclosure in respect of this non-GAAP financial measures is incorporated by reference herein and can be found under the section titled "Non-GAAP Financial Measures" in the Annual MD&A and the Interim MD&A available on SEDAR under the Company's profile at www.sedar.com.

Omar Javed Vice President, Investor Relations omar.javed@hydroone.com 416 345 5943