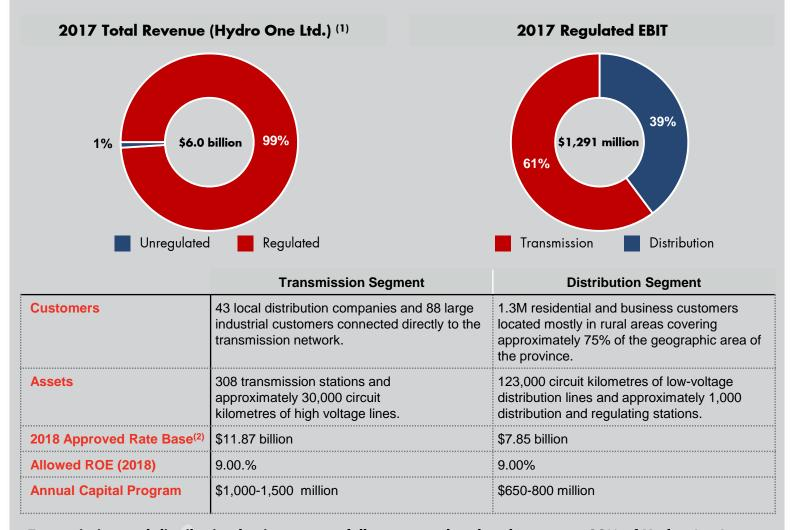
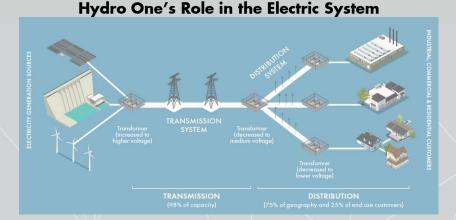
Investor Fact Sheet - 2018

Hydro One is Canada's largest electric transmission and distribution utility, with an unmatched base of essential Ontario-based energy infrastructure that powers Canada's biggest and most diverse provincial economy.

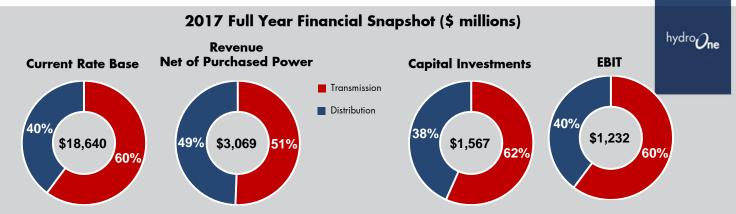




Transmission and distribution businesses are fully rate-regulated and represent 99% of Hydro One's total revenue, generating stable and growing cash flow from operations and net income



- (1) Transmission rate base includes 100% of B2M JV rate base and Hydro One Sault Ste. Marie
- (2) Distribution Rate Base includes recent LDC acquisitions and Hydro One Remote Communities
- (3) Company estimates subject to change and include amounts from March 2017 filed distribution rate application which is subject to OEB approval



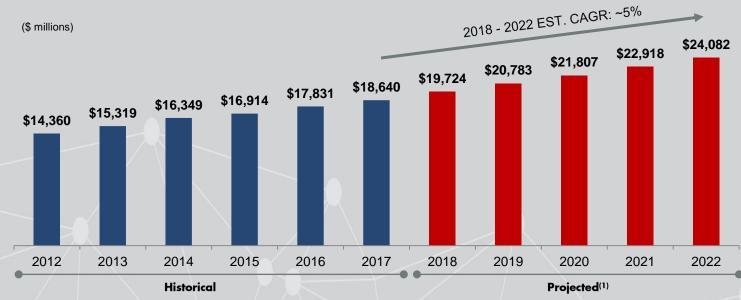
Balanced mix of regulated electric transmission and distribution assists with significant scale

Financial Highlights

(\$ millions, except per share amounts)	Q2 2018	Q2 2017	YTD 2018	YTD 2017
Revenue	\$1,477	\$1,371	\$3,053	\$3,029
Purchased Power Costs	674	649	1,425	1,538
Revenue Net of Purchased Power	803	722	1,628	1,491
Operation, Maintenance & Administration Costs	256	274	526	545
Income Before Financing Charges and Taxes	337	249	695	552
Net Income*	200	117	422	284
Adjusted Earnings Per Common Share	\$0.33	\$0.20	\$0.68	\$0.48

Note: Net Income is attributable to common shareholders and excludes Non-controlling Interest and Dividends to Preferred Shareholders. Basic Adjusted non-GAAP EPS used

Hydro One's Growing Rate Base Drives Earnings and Cash Flow Growth



(1) Company estimates subject to change and include amount from March 2017 filed distribution rate application which is subject to OEB approval.

- Market Capitalization at June 29, 2018: \$11.9 billion
- Shares Outstanding: 596 million
- Dividend: Annualized 92 cents per common share

Omar Javed
Vice President, Investor Relations
ojaved@hydroone.com
416 345 5943